

THE READING LINK

for The Science of Air Teacher's Guide and Mr. Slaptail's Secret

Genera


Supportir

Sum Word

BioEd Teacher Resources from the Center for Educational Outreach
© Baylor College of Medicine

BCM
Baylor College of Medicine

Conclusions



Inference

Read Main Ide

This Reading Link contains ready-to-use reading and language arts activities that are aligned with The Science of Air integrated unit. It is not intended to represent a comprehensive reading program. The activities are related to language arts objectives common to many curricula and cover a range of grade and ability levels. Teachers may wish to select from these activities those that are most appropriate for their own students.

BioEd^{ss}

Teacher Resources from the Center for Educational Outreach at Baylor College of Medicine.

© 2010 by Baylor College of Medicine All rights reserved. Printed in the United States of America

No part of this book may be reproduced by any mechanical, photographic or electronic process, or in the form of an audio recording, nor may it be stored in a retrieval system, transmitted, or otherwise copied for public or private use without prior written permission of the publisher. Black-line masters reproduced for classroom use are excepted.

The activities described in this book are intended for school-age children under direct supervision of adults. The authors, Baylor College of Medicine and the publisher cannot be responsible for any accidents or injuries that may result from conduct of the activities, from not specifically following directions, or from ignoring cautions contained in the text.

Development of The Science of Air: The Reading Link, originally published as a My Health My World® component, was supported by grant number R25 ES10698 from the National Institutes of Health, National Institute of Environmental Health Sciences. The opinions, findings and conclusions expressed in this publication are solely those of the authors and do not necessarily reflect the views of Baylor College of Medicine, the sponsoring agency or the publisher.

The mark "BioEd" is a service mark of Baylor College of Medicine. The mark "My Health My World" are trademarks of Baylor College of Medicine.

Authors: Barbara Z. Tharp, M.S., Judith Dresden, M.S., and Nancy P. Moreno, Ph.D.

Editor: James P. Denk

Design: Martha S. Young

Illustrations: T Lewis and Martha S. Young




Center for Educational Outreach
Baylor College of Medicine
One Baylor Plaza, BCM411
Houston, Texas 77030
713-798-8200 / 800-798-8244
www.bioedinline.org | www.k8science.org | www.bcm.edu/edoutreach

Word Meaning/Context Clues



1. **Bag of Words.** Find the word in the bag that fits best in each blank space. Write the correct words in the blanks.



- a. Rosie sneezed when the curtains became dusty. She was _____ to dust.
- b. The smells of smoke, paint and other _____ were irritating to her nose.
- c. When Mr. Slaptail used Riff's ______, he found out that his lungs could hold more air.
- d. Some chemicals are so ______ to human beings that they can make you sick, or even kill you.
- e. Riff's flyer was an empty tin can that looked like a _____ tube with no ends.
- f. How much air can your lungs hold? I bet my lung ______ is larger than yours!

Word Meaning/Context Clues (cont.)



- 2. **Mixing Words.** A compound word combines two other words. For example, **space** + **ship** = **spaceship**.
 - a. What words can you make by combining another word with space? What other compound words can you make using the word ship?

Words with space	Words with <u>ship</u>

b. Here are some more compound words used in *Mr. Slaptail's Secret*: moonlight, sleepyhead, earthquake, somebody, nobody, something.

Take these words apart, and make new compound words by combining some of the single words with other words. For example:

something = some + thing
some + where = somewhere
any + thing = anything

What new words can you make?



,	•	•	

Word Meaning/Context Clues (cont.)



3. **Many Meanings.** Sometimes a word can have more than one meaning. Look at the different definitions for **trip** and **spot**. Then pick the definition of those words that fits best in each sentence. Write its number next to the sentence.

trip

- 1. a journey from one place to another
- 2. to catch your foot on something and stumble or fall
- 3. to cause someone to stumble
- 4. to move lightly with quick steps; to skip

W	atch your step so you won't trip over that rope!
Ri	iff had a fine trip on the bus.
I c	didn't mean to <u>trip</u> you with my foot.
Ri	iff watched Rosie trip across the field to Mr. Slaptail's house.

spot

- 1. a small mark or stain
- 2. a place or location
- 3. to mark with spots
- 4. to find or locate

I	t was too dark for Riff to spot his flyer.
7	This is the <u>spot</u> where they found the old tub.
F	Rosie saw a dirty spot on Mr. Slaptail's coat.
I	Riff will spot the flyer he is making with red dots.




Word Meaning/Context Clues (cont.)



4. Mr. Slaptail's Secret Crossword Puzzle. All of the words in this crossword puzzle are in the story, Mr. Slaptail's Secret.

Across

- 2. Organs in the chest that take in air during breathing
- 4. Riff will be back _____summer.
- 6. Rubber wheel covering that is filled with air
- 8. A bad reaction to something in the air or something you eat
- 11. Riff's ______ slipped out from under him, and he fell.



Down

- 1. Tiny, dry, powdery particles in the air
- 3. To force air through the nose and mouth with a sudden, violent burst
- 5. A low, round container for liquids or solids
- 7. The opposite of out
- 8. What we breathe in and out of our lungs
- 9. The direction in which Riff's flyer turned
- 10. To go for something and bring it back; to understand



Sequence of Events

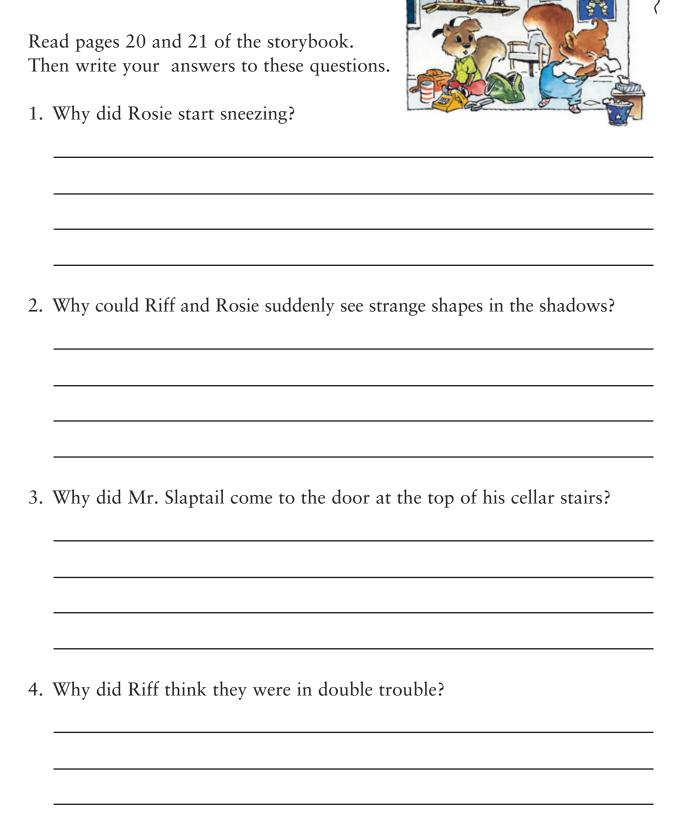


1.	Read pages 10, 11 and 12 in <i>Mr. Slaptail's Secret</i> . Which one of the three things below happened FIRST? Write 1 next to it. Then write 2 by the event that happened next, and 3 by the one that happened last.
	Riff and Rosie smelled smoke and paint when a door opened.
	The old man told Riff and Rosie to get off his property.
	Riff found his flyer in a pile of junk.
2.	After you have read the whole story, find which event below happened LAST. Write 4 next to it. Then write the numbers 1, 2 and 3 to show the order in which the other events happened.
	Riff and Rosie landed in Mr. Slaptail's cellar.
	Mr. Slaptail gave Riff a toy airplane to take home with him.
	Riff saw someone dragging a big, lumpy bag along the road.




All the neighbors helped clean up Mr. Slaptail's house.

Cause and Effect Relationships



Details and Supporting Ideas



1.	Look at the picture on page 2. In your own words, write down what you see. Tell who, where and what. Include as many details as you can.			
2.	When Riff and Rosie went to Mr. Slaptail's house, they saw many things that needed to be changed or cleaned up. Name as many unhealthy thing as you can about Mr. Slaptail and his home.			

Details and Supporting Ideas (cont.)



3.	Think about the three main characters in the story. Choose which one is your favorite. Tell why you like that character the best, giving as many reasons as you can.			
	My favorite character in the story, Mr. Slaptail's Secret is			
	That is because			

Main Idea



1.	Choosing the Main Idea. Look at the yellow box on page 7. Which sentence below best tells the main idea of this Science Box? Fill in the circle by your answer.
	O That sun is bright!
	O Dust is everywhere.
	O This little critter is a dust mite.
	O Dust is composed of many particles.
2.	Look at the yellow box on page 23. Which sentence below best tells the main idea? Fill in the circle by your answer.
	O Pollution of the air inside our homes can cause health problems.
	O Twenty-five million people in the U.S. have allergies.
	O Sometimes there are chemicals in the air that bother everyone.
	O Since we spend most of our time inside, clean indoor air is important.
3.	What do you think is the main idea of the story, Mr. Slaptail's Secret? Write it, in your own words, in the space below.

Summarizing



1.	After you have read Mr. Slaptail's Secret, list 5 things that people can do to keep the air in their homes more clean and healthy.
	a
	b
	C
	d
	e
2.	How were Riff and Rosie able to help Mr. Slaptail and the neighborhood?
3.	Pretend you are Riff, visiting your cousin Rosie. Write a short note to your family at home, telling them about Mr. Slaptail. What problems diche have? What was his secret?

Fact and Opinion



Facts are true. Opinions are what someone thinks, but they might not be true. Tell whether you think each of these sentences from the story states a fact or an opinion. Write F or O in each space. (Look back in the story if necessary.)

 Rosie is allergic to Riff. (page 2)
 Riff's old tin can isn't worth caring about. (page 4)
 The yard around Mr. Slaptail's house looks like a junk yard. (page 8
 Mr. Slaptail's yard is a gold mine. (page 10)
 Riff and Rosie were trying to trick Mr. Slaptail with the flyer. (page 13)
 Riff's flyer really does fly. (page 13)
 Riff and Rosie are trespassing inside Mr. Slaptail's house. (page 21
 Something in Mr. Slaptail's house is making Rosie feel sick. (page 24)
Mr. Slaptail is not sick, just old and tired. (page 24)



Inferences, Generalizations and Conclusions



- 1. Fill in the circle by the word that best answers each question.
 - a. How did Riff feel when he saw something outside the window in the moonlight and said, "What's that guy dragging . . . ? He sure looks creepy!"?
 - O afraid
 - O friendly
 - O happy
 - O angry
 - b. How do you think Riff felt when he said to Mr. Slaptail, "I collect stuff, too. Do you make things with it?"?
 - O afraid
 - O friendly
 - O sad
 - O angry
 - c. How did Mr. Slaptail feel when he said, "This lungometer of yours is great! Just look at how much I blew out this time!"?
 - O happy
 - O angry
 - O sad
 - O afraid



Inferences, Generalizations and Conclusions (cont.)

5..)

Following Written Directions

2. Think of all the reasons Mr. Slaptail might have had to make toys for needy children. Write a list of possible reasons below.

a. _____

b. _____

C. _____

d. _____

e. _____

f. _____

Following Written Directions

Follow the directions on pages 32 and 33 of *Mr. Slaptail's Secret* to make a paper flyer. Work with a partner to make a flyer together the first time, and then make and decorate your own flying cylinder.

